

259

JUNCTION BOX Number of load cells $\leq 4 - \leq 8$

Reference	e Description	#Code
GBOX	Hermetical junction box ABS (8 load cells)	610001



BOARD AND COMPONENTS WITHOUT BOX Number of load cells 8

Reference Description

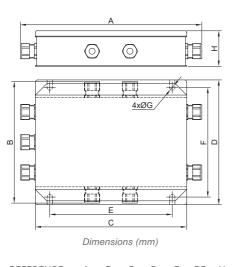
_

#Code 510033

ACCESSORIES_54







-

_

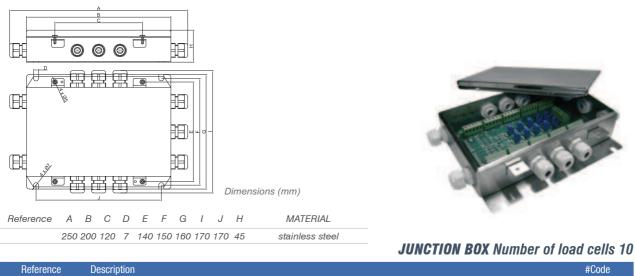
610005 240 165 200 170 162 155 7 stainless steel 610006 175 132 110 168 35 7 stainless steel	REFERENCE	Α	В	С	D	Ε	ØF	Н	MATERIAL
610006 175 132 110 168 35 7 stainless steel	610005	240	165	200	170	162	155	7	stainless steel
	610006	175		132	110	168	35	7	stainless steel

JUNCTION BOX Number of load cells $\leq 4 - \leq 8$

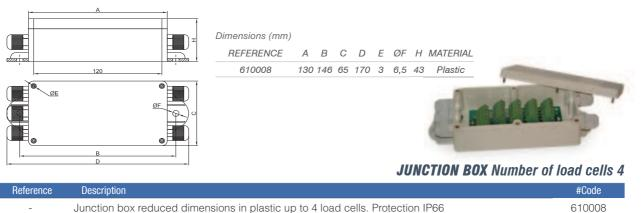
Reference	Description	#Code
	Junction box in stainless steel up to 8 load cells	610005
-	Junction box in stainless steel up to 4 load cells	610006

BOARD AND COMPONENTS WITHOUT BOX

Reference	Description	#Code
-	Junction circuit board up to 8 load cells	510094
-	Junction circuit board up to 4 load cells	510095



Description	#Code
Junction box in stainless steel. Up to 10 load cells	610007



[||]